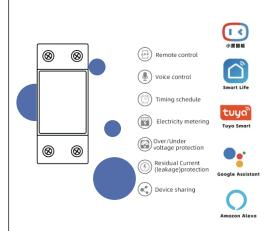
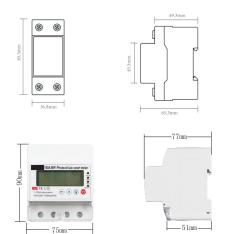
# Wi-Fi Over-Under Voltage Protector Energy Meter **User Manual**

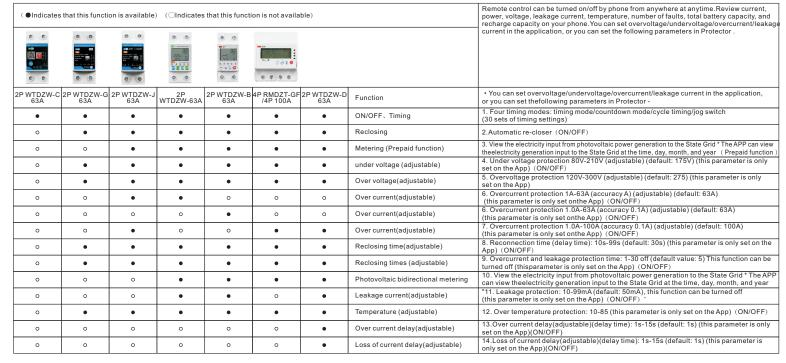


Remote control can be turned on/off by phone from anywhere at anytime. Review current, power, voltage, leakage current, te mperature, number of faults, total battery capacity, and rechar ge capacity on your phone. You can set overvoltage/undervolta ge/overcurrent/leakage current in the application, or you can s et the following parameters in Protector.

#### PRODUCT DIMENLION



### Image corresponding table parameters



## **HOW TO ADD DEVICE TO APP**

- 1.Use Your smart phone to scan QR codes, or search "smart Life""Tuya Smart"app in Google play or APP store to download and install
- 2. Create an account with your mobile number
- 3. Connect you mobile to your wi-fi router. Click"+" in the upper right conner of homepage or click "Add device "then select breaker "Switch module(Wi-Fi)" from "Energy", long press WIFI button for 5 seconds, after see quick flash, open app to pair

#### **PROOUCT PARAMETERS**

Rated Supply Vottage: AC 230V Operation Voltage Range: AC80V-400V (single phase) Rated Frequency: 50/60Hz Setting Range:

Electric Current(>A) 1-63A

Over Voltage(>U) 120-300V Setting Range: (adjustable)

Under Voltage(<u) 80-210V Setting Range: (adjustable)

Electric Leakage 10-99Ma off

Protection: (This feature can be tuned off) >U and<Trip Delay: 0.5s

Over Current And Leakge

Protect Times: 1-30 Off Reset/Start Delay: 10s-99s Power Display Range: 0-99999.9kw/h operating Temperature:-30°C to 70°C



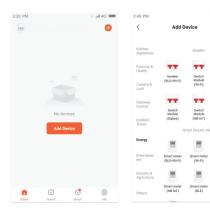


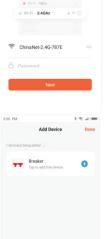
**Tuva Smart** 





@ ∺





Select 2 4 GHz Wi-Fi Network

and enter password.



